



Active Ownership Report

When customers entrust us with their assets and savings, it is our duty to serve their interests by providing investment solutions with the goal to deliver competitive and long-term performance. Our firm commitment to **Responsible Investment** is an integral part of this duty. It is about making better-informed investment decisions – addressing issues of risk, problems, and dilemmas, and influencing portfolio companies through **active ownership** to contribute to a positive outcome.

Active ownership – through direct dialogue, collaborative engagement and voting at the annual general meetings – is an important part of our ability to create long-term value to the companies we invest in and to our investors.

We believe it is more responsible to **address material sustainability matters** as investors rather than refraining from investing when issues of concern arise, leaving the problem to someone else to solve. Our investment teams are the change agents who can impact companies to manage risks and opportunities.

The aim of our **Active Ownership Report** covering three parts 'Engagements', 'Collaborative Engagements' and 'Voting' is to provide our customers and stakeholders with regular updates on our progress and results.

The three parts of the report



Part 1: Engagements



Part 2: Voting



Part 3: Collaborative Engagements



Where to get additional information



Responsible Investment Policy click here



Active Ownership Instruction click here



Investment Restrictions click here



Voting Guidelines click here



Our Responsible Investment Journey click here



Investment Approach on Climate click here



Proxy Voting Dashboard click here



Principal Adverse Impact Statement click here



Active Ownership Report, Part 1 Engagements



This presentation is intended to be used as marketing material as defined by the European Directive 2014/65/EU dated 15 May 2014 (MiFID II) in Austria, Belgium, Denmark, Finland, France, Germany, Luxembourg, the Netherlands, Norway, Sweden, Switzerland and the United Kingdom.



Engagements introduction

We believe that fund-manager-driven dialogue with companies is the most effective as the investment teams are the experts of their respective strategies and portfolios, and tasked with the buy/sell decision.

Our investment teams engage on a regular basis with companies on material sustainability matters to understand their risks and opportunities, and to support their growth and development.

We log and monitor company dialogue and progress to ensure a structured engagement process.



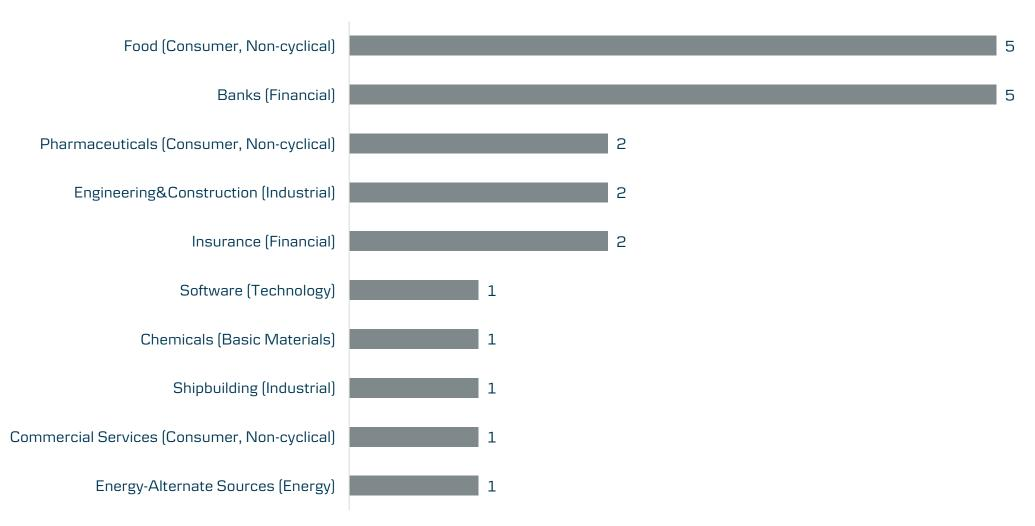


In H1 2021, we have had the following engagement activities



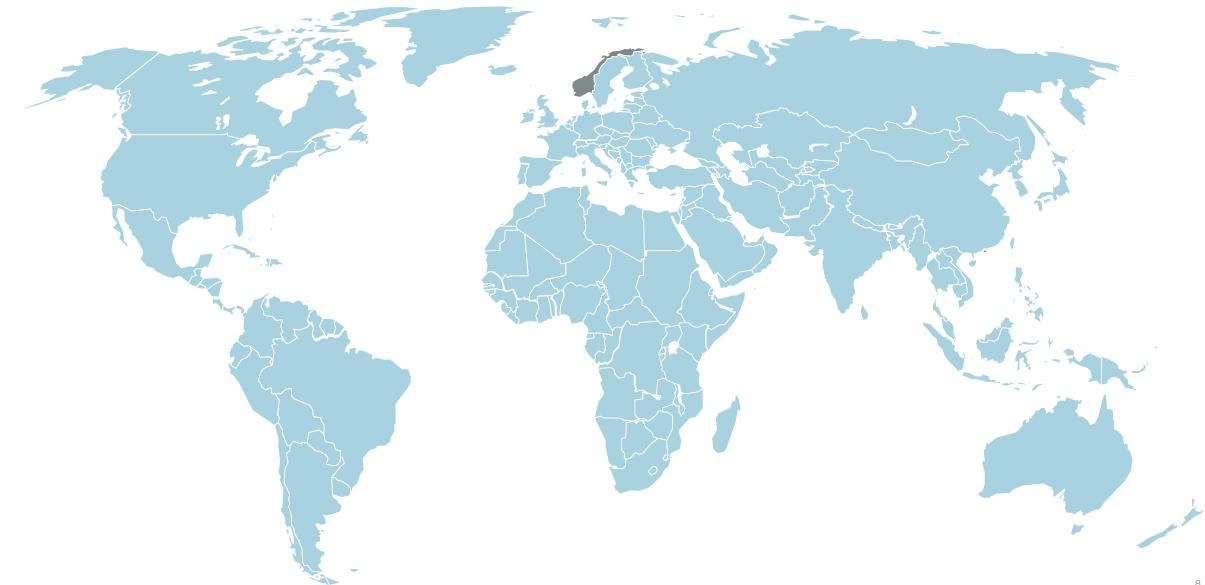


Top 10 industries most engaged with Number of companies per industry (Sector in bracket)





Engagement with companies domiciled across the world

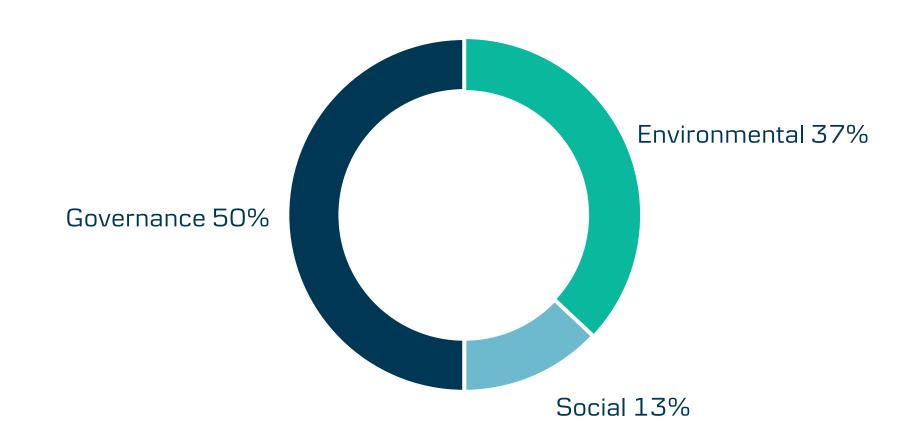








Split between ESG engagement themes









Split between ESG engagement themes across regions









ESG engagements subjects discussed

Anti-Corruption Issues & Handling Environmental Supply Chain Employee Engagement, Diversity & Inclusion Corporate Behavior Competence Management of The Legal & Regulatory Environment Sustainable Shipping Corporate Governance Agriculture Profit Warning SDGs M&A Business Model Resilience Sustainability Certificates Political Risk ESG Integration Green Buildings Capital Structure Digitalisation Future Fit Energy Transformation Technology Disruption Human Rights & Community Relations AML Issues & Handling ESG Issues In Fish Farming Business Ethics Energy Efficiency Accounting Ecological Impacts Regulations EU Taxonomy Product Development Dividends GHG Emissions Green Financing Customer Welfare Access & Affordability









Top 7 ESG engagement subjects discussed across themes

	E			S			G	
Rank	Subject	Count	Rank	Subject	Count	Rank	Subject	Count
1	ESG Issues In Fish Farming	5	1	Customer Welfare	4	1	Dividends	12
2	GHG Emissions	4	2	Product Development	2	2	AML Issues & Handling	3
3	EU Taxonomy	3	3	Human Rights & Community Relations	1	3	Regulations	3
4	Green Financing	3	4	Business Model Resilience	1	4	Business Ethics	3
5	Energy Transformation	2	5	Employee Engagement, Diversity & Inclusion	1	5	ESG Integration	2
6	Ecological Impacts	2	6	Access & Affordability	1	6	Future Fit	2
7	Energy Efficiency	2	7			7	Capital Structure	2

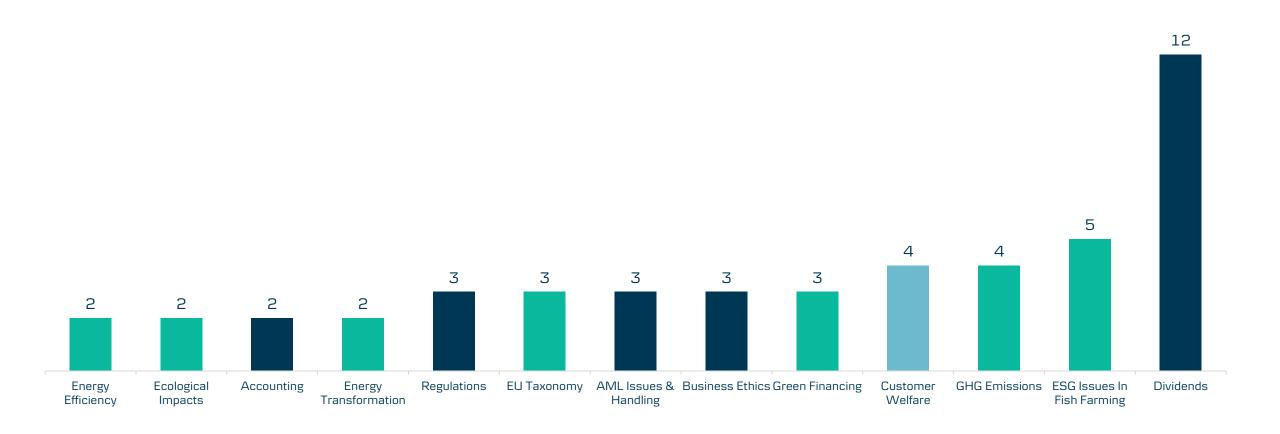








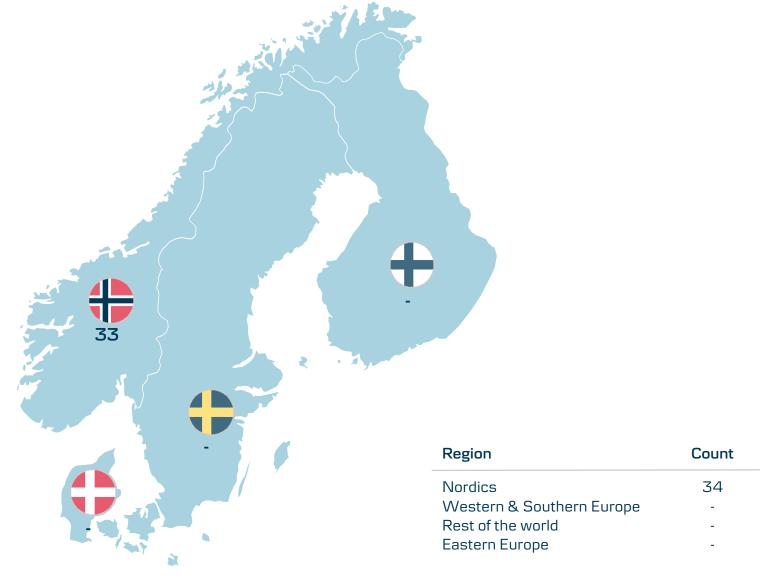
Most frequent ESG engagement subjects discussed





Interactions distribution across Nordic countries & regions

Rank	Country	Count
1	Norway	33
2	Faroe Islands	1





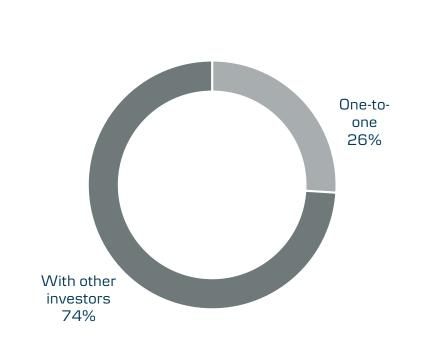
Most commonly addressed ESG engagement subjects across geography



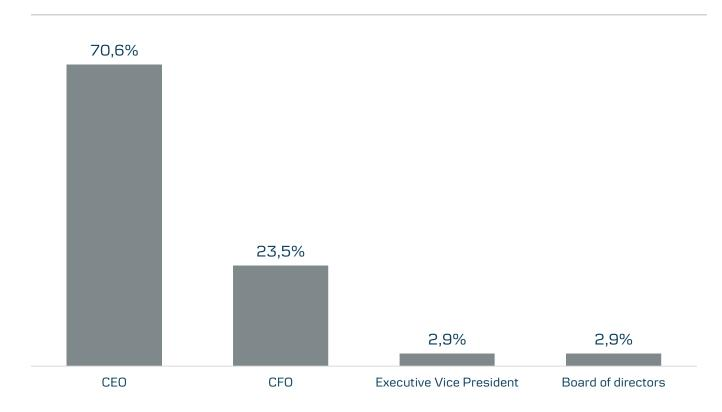


Company interactions by meeting type and participants

Share of meeting types



Share of meetings by participants





Top 3 ESG engagement subjects

Dividends

is the 1st most common subject for our portfolio managers to engage with companies on.

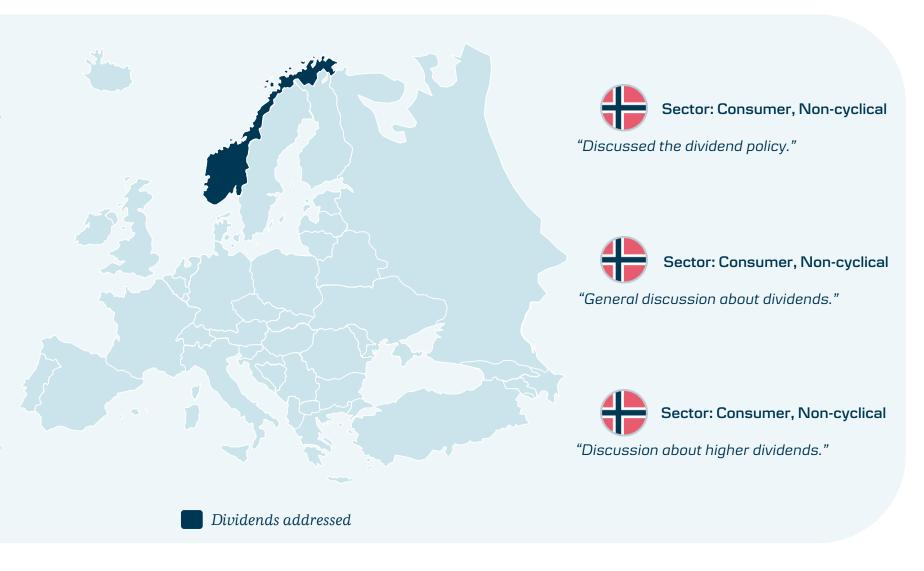
12

engagements among the total of

34

Dividends

are payments from company's earnings to its shareholders, usually as a cash payment.





Top 3 ESG engagement subjects

ESG Issues In Fish Farming

is the 2nd most common subject for our portfolio managers to engage with companies on.

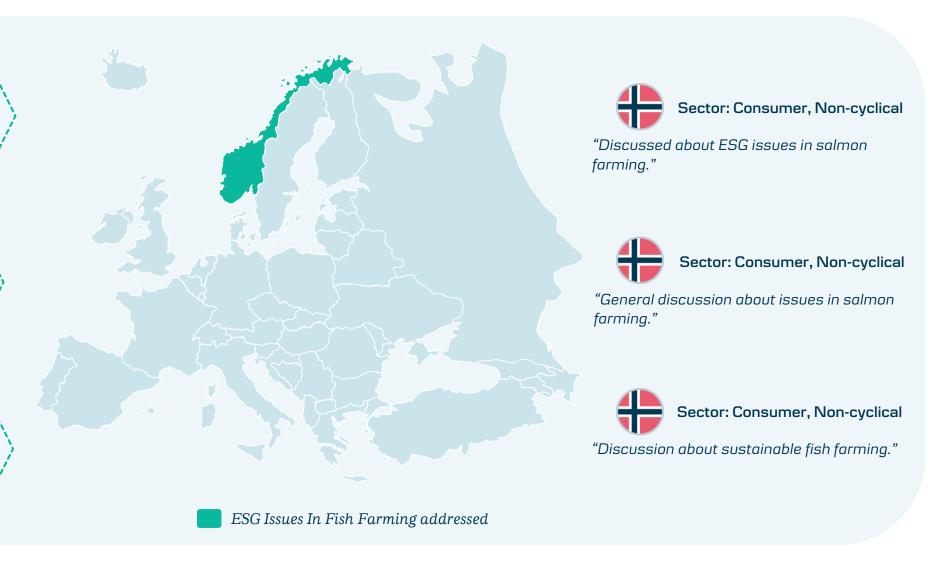
5

engagements among the total of

34

ESG Issues In Fish Farming

refer to factors influencing mainly aquaculture.





Top 3 ESG engagement subjects

GHG Emissions

is the 3rd most common subject for our portfolio managers to engage with companies on.

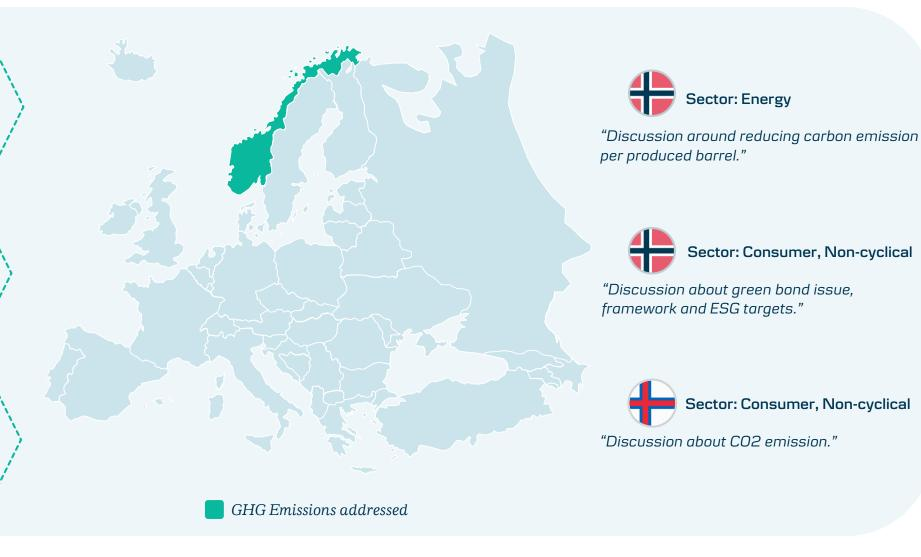
4

engagements among the total of

34

GHG Emissions

are emissions into earth's atmosphere of any type of various gases contributing to the greenhouse effect.





Principal Adverse Impacts (PAIs)

We consider the principal adverse impacts on sustainability factors that our investment decisions have. We address principal adverse impacts on sustainability factors according to their materiality and type.

We use external market research providers and other publicly available information, internal dashboards, tools and frameworks and the expertise of our Investment and Responsible Investment teams to identify the principal adverse impacts on sustainability factors. While the considerations relevant to principal adverse impacts on sustainability factors are different from those relating to sustainability risks, we identify principal adverse impacts in the investment decision-making process via utilization of the same framework as the one applied for sustainability risk integration. How sustainability risks are identified is outlined in the Responsible Investment Policy. The consideration and prioritization of identified principal adverse impacts are further defined in the underlying instructions to the Policy.

We address principal adverse impacts through our active ownership and investment restriction activities as described in our Responsible Investment Policy. Active ownership is conducted through voting, dialogue and collaborative activities. In addition, we have incorporated the principal adverse impact indicators into our voting guidelines. Our screenings can result in exclusions related to principal adverse impacts. We exclude companies based on violations in relation to international standards such as the Global Compact and OECD Guidelines for Multinational Enterprises. For example, certain companies that contribute significantly to climate change, damage biodiversity, water pollution, violate human rights, have insufficient labor rights or are involved in corruption are excluded.

We have mapped the mandatory and voluntary indicators of principal adverse impacts to our ESG subjects that based on them our investment teams engage with the investee companies. The coverage of PAIs indicators by categories for corporate and for Sovereigns, Supranationals include in the following slides.



Adverse sustainability indicators in scope for PAIs

Climate and

other environmental-related indicators

Activities negatively affecting biodiversity sensitive areas

Carbon emission reduction initiatives

Carbon footprint

Chemical production

Deforestation

Emissions of air pollutants

Emissions of inorganic pollutants

Emissions of ozone depletion substances

Emissions to water

Energy consumption by type of non-renewable sources of energy

Energy consumption intensity per high impact climate sector

Exposure to areas of high water stress

Fossil fuel sector activity

GHG emissions

GHG intensity

Green securities

Hazardous waste ratio

Land degradation, desertification, soil sealing

Natural species and protected areas

Non-recycled waste ratio

Non-renewable energy consumption and production

Sustainable land/agriculture practices

Sustainable oceans/seas practices

Water management policies

Water usage and recycling

Social and employee, respect for human rights, anti-corruption and anti-bribery matters

Action taken to address breaches of standards of

anti-corruption and anti-bribery

Anti-corruption and anti-bribery policies

Board gender diversity

Convictions and fines for violation of anti-corruption and anti-bribery

laws

Excessive CEO pay ratio

Exposure to controversial weapons

Grievance/complaints handling mechanism related to employee

matters

Human rights due diligence

Human rights policy

Identified cases of severe human rights issues and incidents

Incidents of discrimination

Number of days lost to injuries, accidents, fatalities or illness

Operations and suppliers at significant risk of incidents of child labor

Operations and suppliers at significant risk of incidents of forced or compulsory labor

Processes and compliance mechanisms to monitor compliance with UNGC principles and OECD Guidelines

Processes and measures for preventing trafficking in human beings

Rate of accidents

Supplier code of conduct

Unadjusted gender pay gap

Violations of UNGC principles and OECD Guidelines


Whistle-blower protection

Workplace accident prevention policies



Adverse sustainability indicators addressed in company engagements

Climate and other environmental-related indicators*



Social and employee, respect for human rights, anti-corruption and anti-bribery matters*



^{*} Adverse sustainability impact indicators may have been engaged within certain broader ESG engagement subjects



Active Ownership Report, Part 2 Voting



This presentation is intended to be used as marketing material as defined by the European Directive 2014/65/EU dated 15 May 2014 (MiFID II) in Austria, Belgium, Denmark, Finland, France, Germany, Luxembourg, the Netherlands, Norway, Sweden, Switzerland and the United Kingdom.



Voting introduction

The annual general meeting is an opportunity to voice our opinion, vote on issues of key importance to the running of a company, and contribute to the good governance of the company.

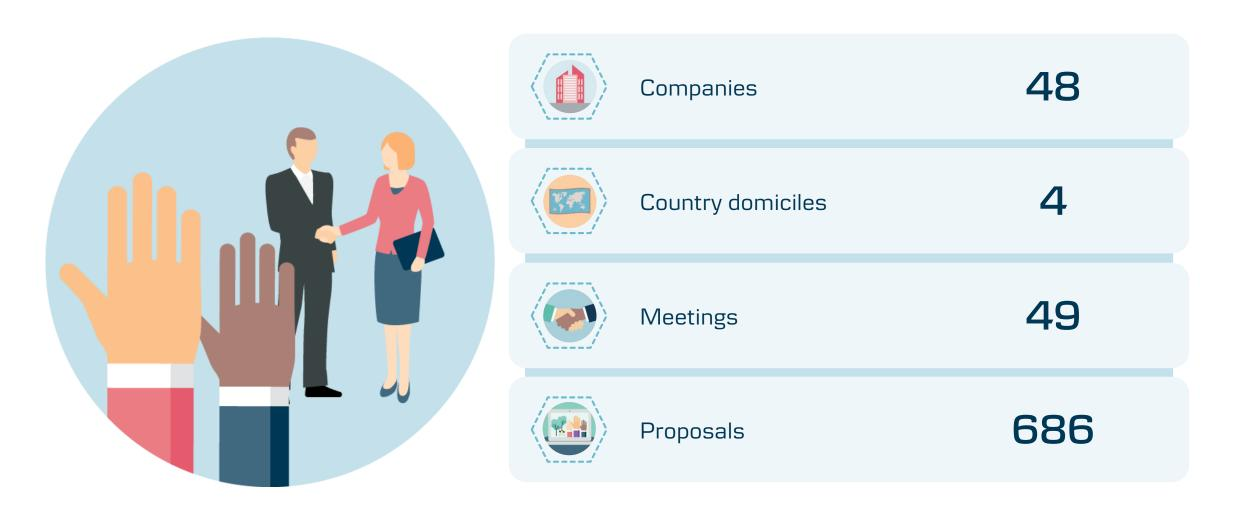
We exercise the right to vote at annual general meetings of Nordic and European companies where we represent relevant holdings. Unless required by special circumstances, holdings in passively managed funds are not subject to voting activities.

We vote either by ourselves or through a service provider. We log and publish our voting records.





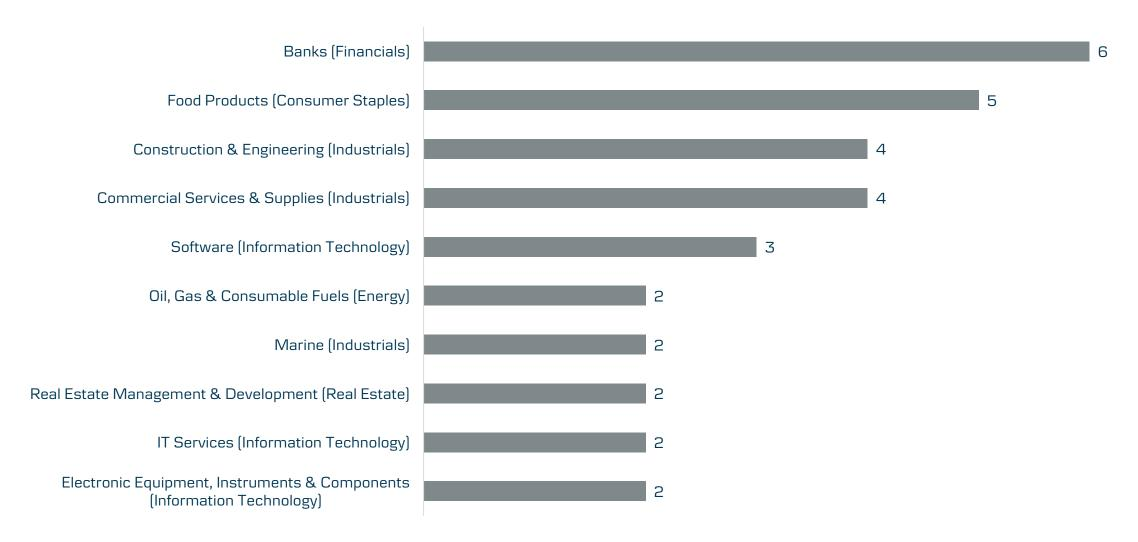
In H1 2021, we have had the following voting activities





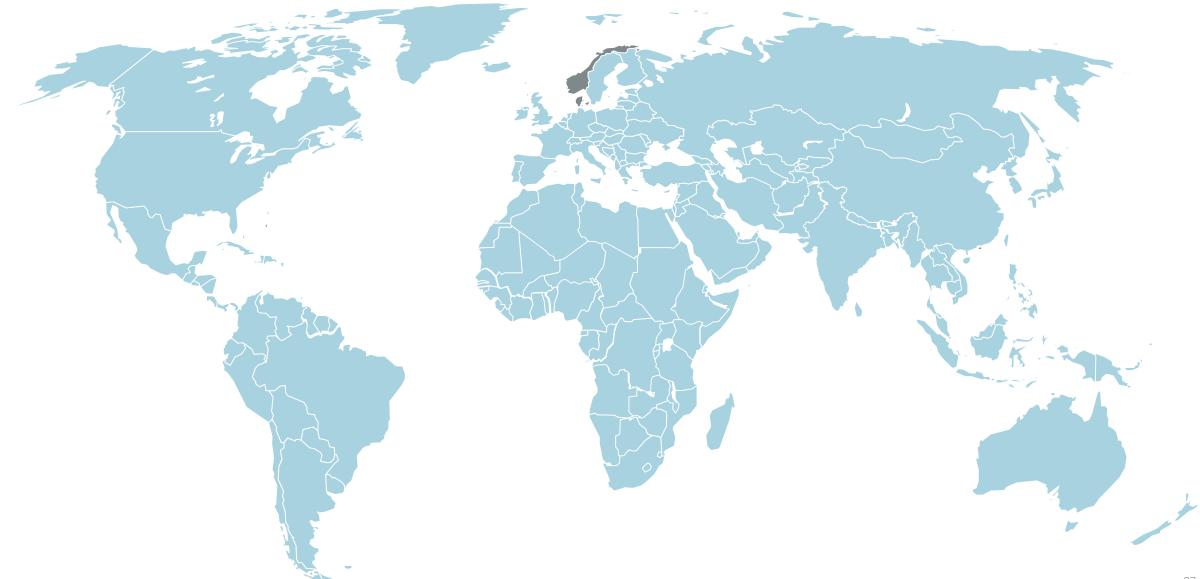
Top 10 industries most voted

Number of companies per industry (Sector in bracket)



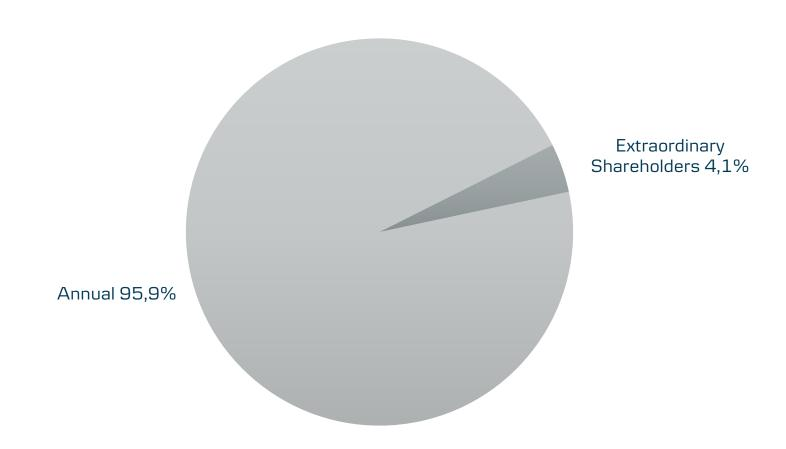


Voting on companies domiciled across the world





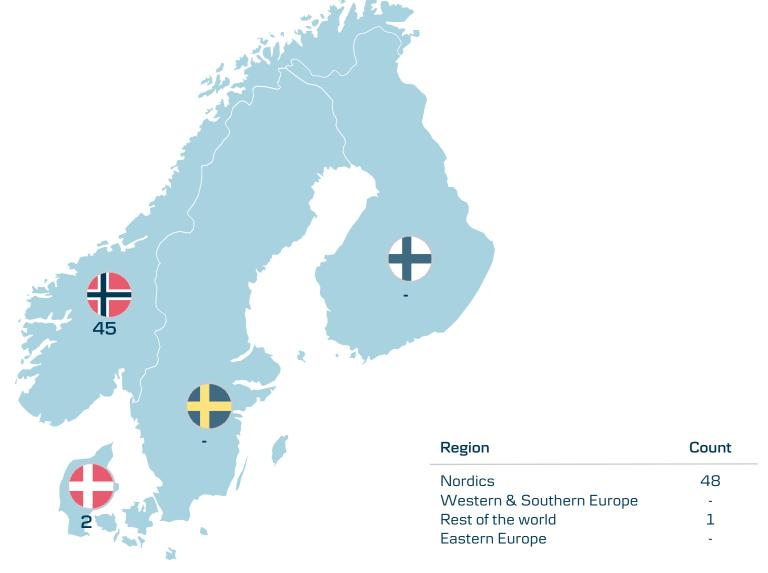
Split between meeting types





Top 10 and voting distribution across Nordic countries & regions

Rank	Country	Count
1	Norway	45
2	Denmark	2
3	Bermuda	1
4	Faroe Islands	1

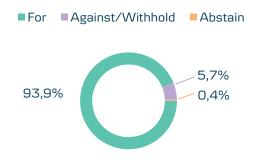






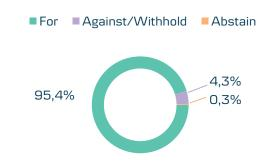
Split between voting instructions and voted proposals

Voted proposals



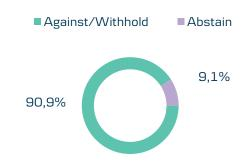
For	644
Against/Withhold	39
Abstain	3
Total	686

Management proposals



Total	675
Abstain	2
Against/Withhold	29
For	644

Shareholder proposals



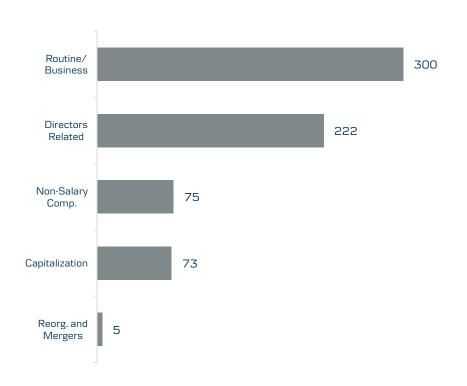
For	-
Against/Withhold	10
Abstain	1
Total	11





Split between voted proposals categories

Management proposals



Shareholder proposals





Top 10 voted proposals against Management recommendations





Active Ownership Report, Part 3 Collaborative Engagements





Collaborative Engagements introduction

In addition to our investment teams' direct engagement with companies and our voting activities, we are part of numerous investor initiatives and alliances where we together with other investors influence companies to take action on sustainability issues and contribute to sustainable development.

Through alliances and initiatives, we encourage companies to increase transparency and disclosure of e.g. climate impact and to move towards more sustainable business practices.

Collaborating with others supports and strengthens our ability to influence companies, as it can increase the power of our voice as an investor.





Danske Bank Group membership of Investor initiatives and alliances



Sustainability Accounting Standards Board

We have partnered with the Sustainability Accounting Standards Board to leverage their research and approach to which sustainability issues are business-critical and important for companies to address and manage, including climate related issues. In our engagements, we urge companies to adopt this approach as a way of enhancing their disclosure of which climate issues are critical for their business.



Task Force on Climate-related Financial Disclosures

TCFD develops voluntary, consistent, climate-related financial risk disclosures for use by companies when providing information to investors, lenders, insurers or other stakeholders. Danske Bank use TCFD recommendations to help structure our engagements with companies as part of our goal of being a change agent supporting companies in the transition to low-carbon business models and creating real world positive outcomes.



The Institutional Investors Group on Climate Change

The European investor alliance focuses on mitigating climate change. The group has more than 250 members and its mission is to mobilise capital for the low-carbon transition and to ensure resilience to the effects of a changing climate by collaborating with companies, policymakers and fellow investors. The group works to support and help define the public policies, investment practices and corporate behaviours that address the long-term risks and opportunities associated with climate change.



Carbon Disclosure Project

The organisation encourages companies and cities to disclose their climate impact and aims to reduce companies' greenhouse gas emissions and mitigate climate change risk. The organisation collects and shares information on greenhouse gas emissions and climate strategies in order to provide data and tools that enable investors to mitigate climate-related risks in investment decisions.



Danske Bank Group membership of Investor initiatives and alliances

Net Zero Asset Management Initiative

The Net Zero Asset Managers initiative is a group of international asset managers committed to supporting the goal of net zero greenhouse gas emissions by 2050 or sooner, in line with global efforts to limit warming to 1.5 degrees Celsius; and to supporting investing aligned with net zero emissions by 2050 or sooner. It is an initiative designed to mobilise action by the asset management industry that demonstrates leading practice in driving the transition to net zero and delivers the ambitious action and investment strategies that will be necessary to achieve the goal of net zero emissions. It also provides a forum to share best practice and overcome barriers to aligning investments to that net zero goal.



We are a signatory to the Montreal Carbon Pledge and we publicly disclose the carbon footprint of our equity and bond investment funds. Going forward, we will continue to increase the number of funds where we disclose their carbon footprint.



Climate Action 100+

It is one of the world's largest investor led engagement initiatives. Together with more than 500 global investors we engage with the world's largest corporate greenhouse gas emitters to curb CO2 emissions in line with the Paris Agreement's climate targets and improve carbon emission disclosures. The initiative targets companies in the oil and gas, utilities, mining and metals, transportation, industrials and consumer products sectors.



Partnerships for Carbon Accounting Financials

A global partnership of financial institutions that work together to develop and implement a harmonized approach to assessing and disclosing the greenhouse gas emissions associated with their loans and investments.



■ PRI Montréal PLEDGE



Disclaimer & contact information

This publication has been prepared by Wealth Management — a division of Danske Bank A/S ("Danske Bank"). Danske Bank is under supervision by the Danish Financial Supervisory Authority (Finanstilsynet).

This publication has been prepared for information purposes only and it is not to be relied upon as investment, legal, tax, or financial advice. The Reader must consult with his or her professional advisors as to the legal, tax, financial or other matters relevant to the suitability and appropriateness of an investment. It is not an offer or solicitation of any offer to purchase or sell any financial instrument. Whilst reasonable care has been taken to ensure that its contents are fair and true, and not misleading, no representation is made as to its accuracy or completeness and no liability is accepted for any loss arising from reliance on it. We accept no responsibility for the accuracy and/or completeness of any third party information obtained from sources we believe to be reliable but which have not been independently verified.

Any reference herein to any financial instrument and/or a particular issuer shall not constitute a recommendation to buy or sell, offer to buy, offer to sell, or a solicitation of an offer to buy or sell any such financial instruments issued by such issuer.

Danske Bank (acting on its own behalf or on behalf of other clients), its affiliates or staff, may perform services for, solicit business from, hold long or short positions in, or otherwise be interested in the investments (including derivatives), of any issuer mentioned herein.

Neither this document nor any copy of it may be taken or transmitted into the United States of America, its territories or possessions (the 'United States') or distributed directly or indirectly in the United States or to any U.S. person (as defined in Regulation S under the U.S Securities Act of 1933, as amended), including any national or resident of the United States, or any corporation, partnership or other entity organised under the laws of the United States.

Copyright © Danske Bank A/S. All rights reserved. This publication is protected by copyright and may not be reproduced in whole or in part without permission.

Danske Bank Asset Management — a division of Danske Bank A/S Holmens Kanal 2-12 DK-1092 Copenhagen, Denmark Company reg. no.: 61 12 62 28 Tel. +45 45 13 96 00

Fax +45 45 14 98 03

https://danskebank.dk/asset-management



Engagement by company

Aker BioMarine ASA

Aker BP ASA

Aker Horizons Holding ASA

Bakkafrost P/F

Cloudberry Clean Energy ASA

DNB ASA

Gjensidige Forsikring ASA

Grieg Seafood ASA

Kongsberg Gruppen ASA

Leroy Seafood Group ASA

Navamedic ASA

Norsk Hydro ASA

NRC Group ASA

Orkla ASA

Reach Subsea ASA

Salmar ASA

Sbanken ASA

Skitude Holding AS

Sparebank 1 Oestlandet

SpareBank 1 SMN

SpareBank 1 SR-Bank ASA

Storebrand ASA

Telenor ASA

Veidekke ASA

Yara International ASA